

# **Q3 RESULTS**

November 28 2013

## **DISCLAIMER**

This document has been prepared by Arrow Global Guernsey Holdings Limited (the "Company") solely for information purposes and does not constitute, and should not be construed as, an offer to sell or issue securities or otherwise constitute an invitation or inducement to any person to purchase, underwrite, subscribe to or otherwise acquire securities in the Company or any member of the Group or constitute an inducement to enter into investment activity in the United States, Canada, Australia, Japan or in any other jurisdiction in which such offer, solicitation, inducement or sale would be unlawful prior to registration, exemption from registration or qualification under the securities laws of such jurisdiction.

The information contained in this document is confidential and is being made only to, and is only directed at, persons to whom such information may lawfully be communicated. This document may not be (in whole or in part) reproduced, distributed, stored, introduced into a retrieval system of any nature or disclosed in any way to any other person without the prior written consent of the Company.

The information contained in this document has not been verified or reviewed by the Company's auditors and, as such, is subject to all other publicly available information and amendments without notice (such amendments may be material).

The Company makes no representation or warranty of any sort as to the accuracy or completeness of the information contained in this document or in any other document made available in connection with this document and no person shall have any right of action against the Company or any other person in relation to the accuracy or completeness of any such information.

Each investor acknowledges that neither it nor the Company intends that the Company act or be responsible as a fiduciary to such investor, its management, stockholders, creditors or any other person. By accepting and providing this document, each investor and the Company, respectively, expressly disclaims any fiduciary relationship and agrees that each investor is responsible for making its own independent judgments with respect to any transaction and any other matters regarding this document.

This document contains statements that constitute forward-looking statements relating to the business, financial performance and results of the Company and its subsidiaries (the "Group") and the industry in which the Group operates. These statements may be identified by words such as "expectation", "belief", "estimate", "plan", "target", or "forecast" and similar expressions or the negative thereof; or by forward-looking nature of discussions of strategy, plans or intentions; or by their context. All statements regarding the future are subject to inherent risks and uncertainties and various factors could cause actual future results, performance or events to differ materially from those described or implied in these statements. Such forward-looking statements are based on numerous assumptions regarding the Group's present and future business strategies and the environment in which the Group will operate in the future. Further, certain forward looking statements are based upon assumptions of future events which may not prove to be accurate and neither the Company nor any other person accepts any responsibility for the accuracy of the opinions expressed in this document or the underlying assumptions. The forward-looking statements in this document speak only as at the date of this presentation and the Company assumes no obligation to update or provide any additional information in relation to such forward-looking statements.

This document is not intended for distribution to, or use by any person or entity in any jurisdiction or country where such distribution or use would be contrary to local law or regulation or which would require any registration or licensing within such jurisdiction.

# Q3 HIGHLIGHTS **30 SEPTEMBER 2013**

#### **Compliance**

- > FCA readiness programme progressing well
- > Continuing to lead industry efforts to improve standards

#### **Data Assets**

- > Extension of Experian contract to 2023
- > Second bureau raw data feed agreed
- > Owned customer accounts 5.0m at 30 September 2013 (31 December 2012: 3.6m)
- > Increase in PCB1 records to 15.1m at 30 September 2013 (31 December 2012: 11m)

#### **Underlying Net Income**

Increased 156.9% to £18.5m (YTD 2012: £7.2m)

#### **Portfolio Purchases**

- > Purchases £74.0m<sup>2</sup>, compared with £35.7m in 9 months to 30 September 2012
- > Total face value acquired £1,062m underpinned by 82.7% paying accounts
- ➤ £8.6bn assets under management including £6.9bn of purchased portfolios

#### ERC<sup>3</sup>

- 84-month ERC up 43.6% to £540.0m at 30 September 2013 (YTD 2012: £376.1 m)
- > 120-month ERC up 38.8% to £626.9m (YTD 2012: £451.71m)
- Current paying face value up to £1.1bn, 2.0 times 84-month ERC

#### **Adjusted EBITDA**

- > Increase of 44.7% to £64.7m (YTD 2012: £44.7m, last 12 months (LTM) to September 2013: £82.0m)
- > Adjusted EBITDA ratio<sup>4</sup> 69.4% (YTD 2012: 69.6%, LTM: 69.6%)

#### Leverage

- Net debt<sup>5</sup> at 30 September 2013: £215.1m (pre IPO proceeds)
- Leverage ratio<sup>6</sup> 39.8%
- Proprietary Collections Bureau, developed in conjunction with Experian
- 2. Includes £0.5m of student loan investments held as loan notes
- Estimated remaining collections on purchased loan portfolios over an 84-month/120 month period, as applicable 3.
- Adjusted EBITDA/core collections
- Debt owed to third parties and cash and cash equivalents, but not including Shareholder Loan Notes or unamortised bank arrangement fees, as applicable 5.
- Leverage ratio net debt/84-month ERC

# **STRATEGY**

## **Vision**

# To be the leading data-driven debt purchaser

- Establishing Arrow as the most respected debt purchaser with a leading position in compliance, risk management and treating customers fairly
- Growing the business whilst maintaining rigorous underwriting discipline
- Optimising cost to collect whilst maintaining a flexible cost base

# **Strategy**

- Utilising data capability to invest in portfolios underpinned by paying accounts, with the opportunity to convert non-paying accounts
- Maintain a prudent balance sheet
- Maintaining a leading position in the UK and Portuguese debt purchase markets
- Pursuing a disciplined approach to expanding into new asset classes and geographies

# RECENT DEVELOPMENTS ARROW GLOBAL £208M INITIAL PUBLIC OFFERING

#### **Demand By** Geography



#### **Allocations By** Geography



#### **Cumulative Account Penetration**

- First ever UK IPO in the Debt Purchase and Collection industry
- Extensive investor education
  - Management roadshow in the UK, the US, and France meeting > 125 investors over 10 days
- Strong execution
  - Deal many times covered at offer price
  - Demand from early look accounts more than covered the deal
  - Supportive after market (shares +6% on first day of trading)

#### Valuation at IPO

P/E 2014E	11.9x
P/BV 2013E	3.6x
P/BV 2013 1H	3.9x
P/Net ERC 2013 1H	1.2x

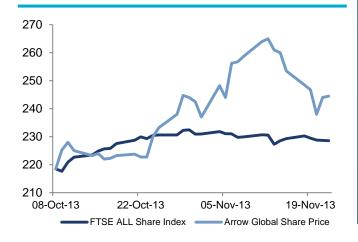
#### **Equity Story**

- A market leader in a structurally high growth market
- High barriers to entry
- Leading data and analytics capabilities
- Diversified origination and disciplined underwriting
- Highly cash generative growth business, with significant earnings visibility
- Proven ability to expand into new asset classes, asset management and new geographies

#### **Key Statistics**

Issuer:	>	Arrow Global Group plc
Size:	>	£208m (\$334m) including greenshoe
Size % of Company:	>	58% (including greenshoe)
Exchange:	>	London Stock Exchange (Premium Segment)
Offering:	>	£50m Primary; £158m Secondary sales by RBS SOF and management
Issuer Price:	>	205p
Issue Mkt Cap:	>	£357m
Lock Up:	>	6 months RBS SOF
	>	24 months Directors

#### **Aftermarket Intraday Share Price Performance**



# RECENT DEVELOPMENTS STUDENT LOAN INVESTMENT

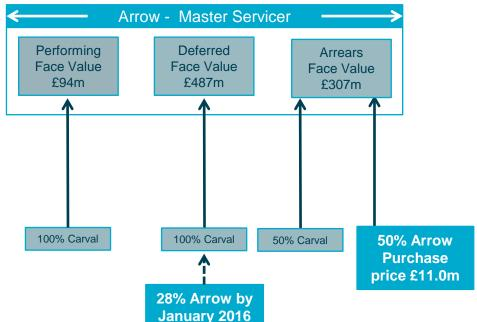
#### **Structure**

#### **Key Highlights**

#### Government

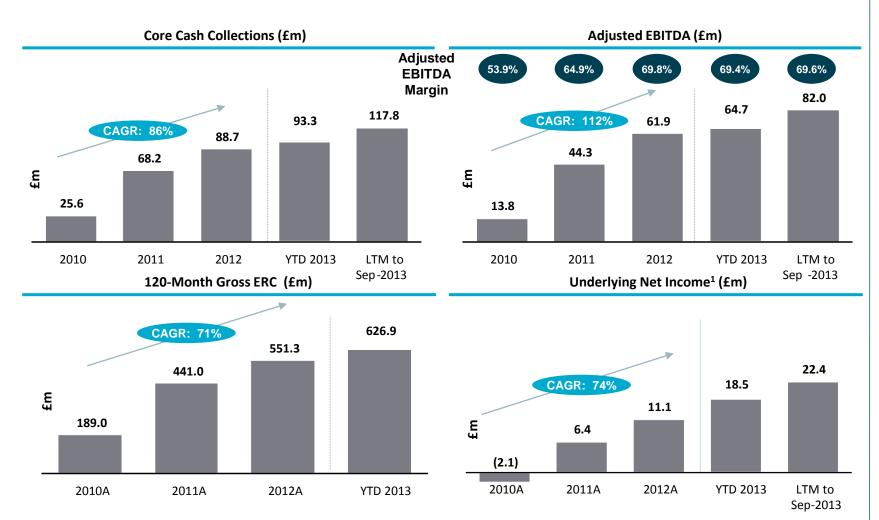


- Purchase by Erudio
- ➤ £880m face value of mortgage style student loans
- > £160m purchase price



- 3rd investment in this asset class.
- Consortium deal
- Master servicer using Arrows data and analytics capabilities
- Following the 2014 migrations, Arrow will Master Service more than £1bn of student loans
- Initial investment of £11m
- Future investment of up to £22m over a 2 year period in 28% of the deferred assets

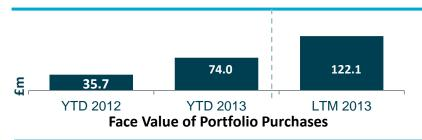
# Q3 PERFORMANCE 30 SEPTEMBER 2013

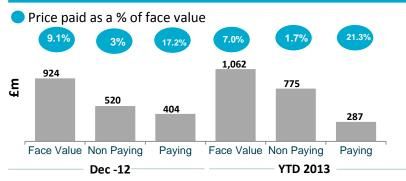


<sup>1.</sup> Net income adjusting for post-tax effect of exceptionals. Net income is equivalent to profit/(loss) for the period attributed to equity shareholders.

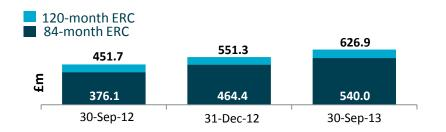
## Q3 PURCHASES

#### Portfolio Purchases<sup>1</sup>





#### 84 and 120-Month Gross ERC (£m)

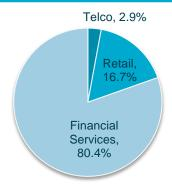


### **Key Highlights**

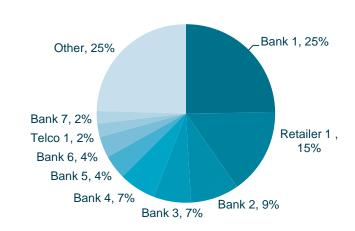
- Acquired portfolios with a face value of £1,062m for £74.0m
- ➤ 82.7% of the purchase price underpinned by paying accounts
  - > Optimising risk adjusted returns
  - Our data capability is applied to the non-paying portion to deliver upside
- 84-month ERC up 43.6% to £540.0m at 30 September 2013 (30 September 2012: £376.1m)
- ➤ 120-month ERC up 38.8% to £626.9m at 30 September 2013 (30 September 2012: £451.7m)
- Current face value of accounts that have paid Arrow in the last 3 months has increased to £1.1bn, representing 2.0 times 84-month ERC

## **PORTFOLIO ANALYSIS**

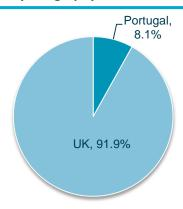
#### Portfolio Split by Asset Class – Purchase Cost (to Sep-2013)



#### Split by Originator – Purchase Cost (to Sep-2013)



#### Portfolio Split by Geography - Purchase Cost (to Sep-2013)



#### **Key Highlights**

- ➤ Mainly invested in the UK £5.9bn by face value
- £1.0bn portfolio in Portugal by face value
- > 5.0m total purchased accounts with average account balance of £1,397
  - Average balance of financial services debt of £2,436, retail of £476 and telco of £322
  - Average balance of paying accounts of £2,542
- Over £1.6bn of asset management receivables under management
- Cumulative gross collections as of September 2013 are at 103% of underwriting forecast

### NET DEBT AND LEVERAGE

### Pro Forma Indebtedness – as of Sep-2013 (£m)

<b>Key Metrics</b>	
Cash and Cash Equivalents	(6.3)
IPO Proceeds	(42.0)
Bond	220.0
Accrued Bond Interest	1.4
Revolving Credit Facility	-
Net Debt	173.1
LTM Adjusted EBITDA	82.0
84-Month ERC	540
Leverage Metrics	
Net Debt / Adjusted EBITDA	2.1x
LTV (Net Debt / 84-Month ERC)	32.1%

- 5-year (to 2018) Revolving credit facility increased from £40m to £55m - currently undrawn
- Significant headroom on 75% LTV covenant with LTV of 39.8% (pre IPO proceeds), this is consistent with the ratio as at the bond issuance
- Net IPO proceeds of £42.0m
- Significant capacity for future purchases
- Pro forma Net Debt/Adjusted EBITDA of 2.1 inside our target of 2.5

- Successful IPO completed on 11 October 2013 raising net proceeds of £42m
- Committed Revolving Credit Facility increased to £55m
- Ranked 1st place in the OC&C Index 2013
- In November we announced our initial investment in the Government student loan portfolio, through a consortium with CarVal Investors. This is our third investment in this asset class, which we believe will be a growing market opportunity for Arrow, and brings our cumulative portfolio investments for the year to date to £90m
- ➤ Continue to see a strong pipeline of portfolio acquisition opportunities ahead and, while the market remains competitive, our ability to access multiple sources of origination will allow us to invest at or above our target returns. We remain on track to deliver £100m of portfolio purchases for the year.